



## Norwich Western Link Environmental Statement Chapter 10 – Biodiversity Appendix 10.35 – Arboricultural Impact Assessment Sub Appendix D: Sensitive Arboricultural Features

Author: WSP UK Limited

Document Reference: 3.10.35d

Version Number: 00

Date: March 2024



Environmental Statement – Chapter 10: Biodiversity

Appendix 10.35: Arboricultural Impact Assessment –

Sub Appendix D: Sensitive Arboricultural Features

Document Reference: 3.10.35d

## **Contents**

1	Sensitive Arboricultural Features	. 3
Figures		
Figu	ure 1-1 Sensitive Arboricultural Features Sheet 1 of 5	. 4
Figu	ure 1-2 Sensitive Arboricultural Features Sheet 2 of 5	. 5
Figu	ure 1-3 Sensitive Arboricultural Features Sheet 3 of 5	. 6
Figu	ure 1-4 Sensitive Arboricultural Features Sheet 4 of 5	. 7
Fiai	re 1-5 Sensitive Arboricultural Features Sheet 5 of 5	8



Environmental Statement – Chapter 10: Biodiversity
Appendix 10.35: Arboricultural Impact Assessment –
Sub Appendix D: Sensitive Arboricultural Features

Document Reference: 3.10.35d

## 1 Sensitive Arboricultural Features

1.1.1 The Sensitive Arboricultural Features is a series of figures which shows the extent of the Proposed Scheme and the location of all ancient and veteran trees as well as ancient woodland within the study area.



Figure 1-1 Sensitive Arboricultural Features Sheet 1 of 5





Figure 1-2 Sensitive Arboricultural Features Sheet 2 of 5

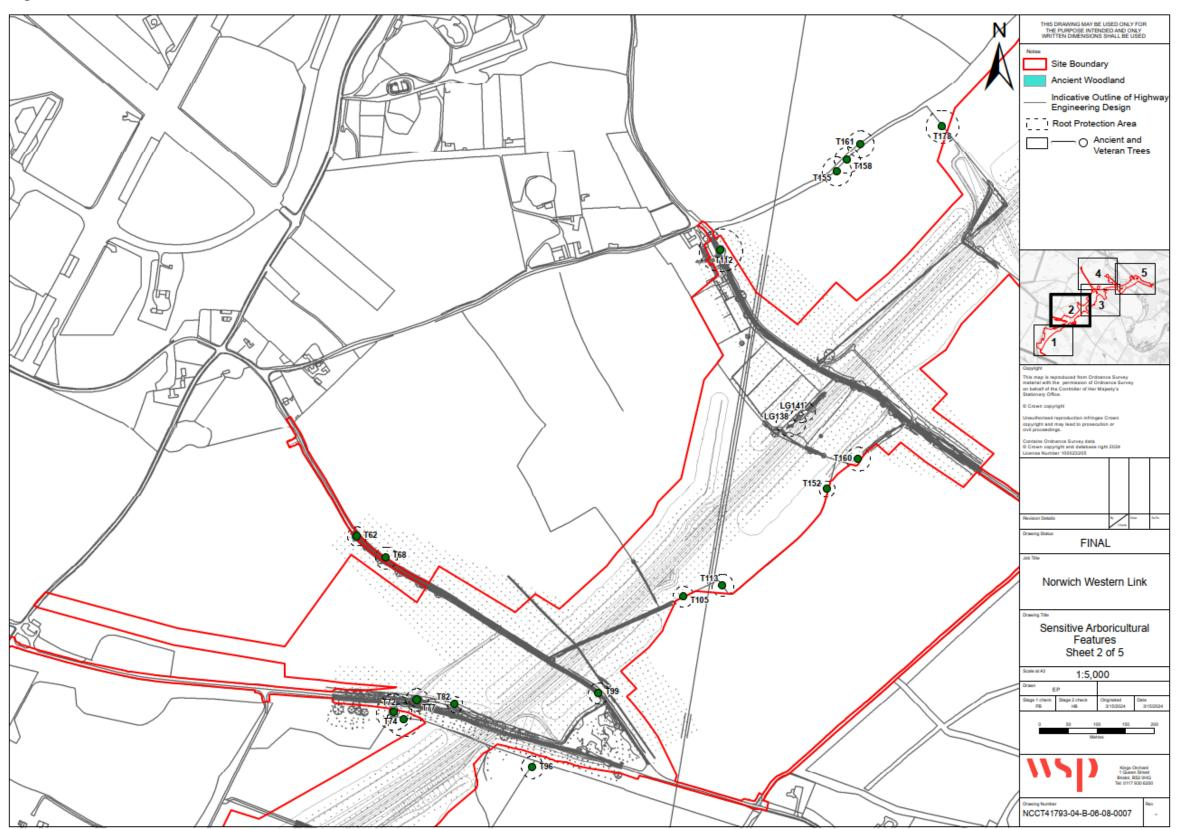




Figure 1-3 Sensitive Arboricultural Features Sheet 3 of 5

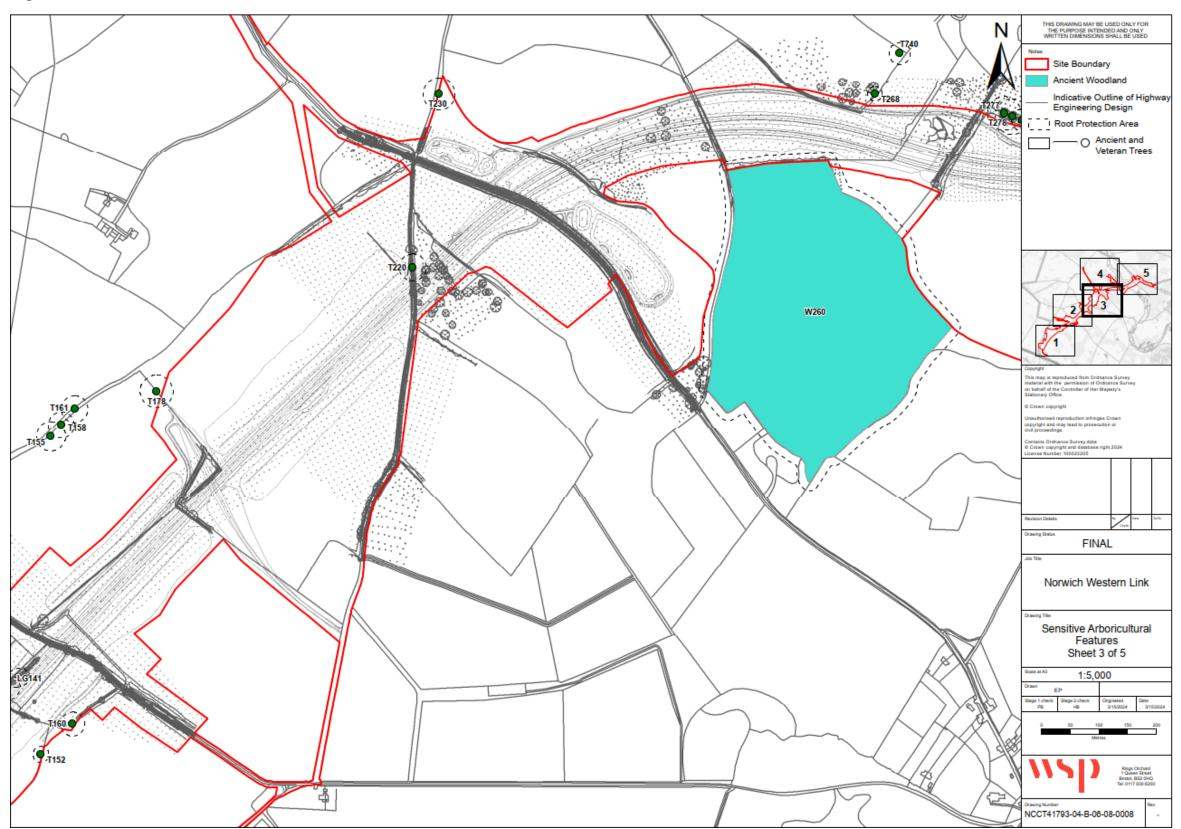


Figure 1-4 Sensitive Arboricultural Features Sheet 4 of 5

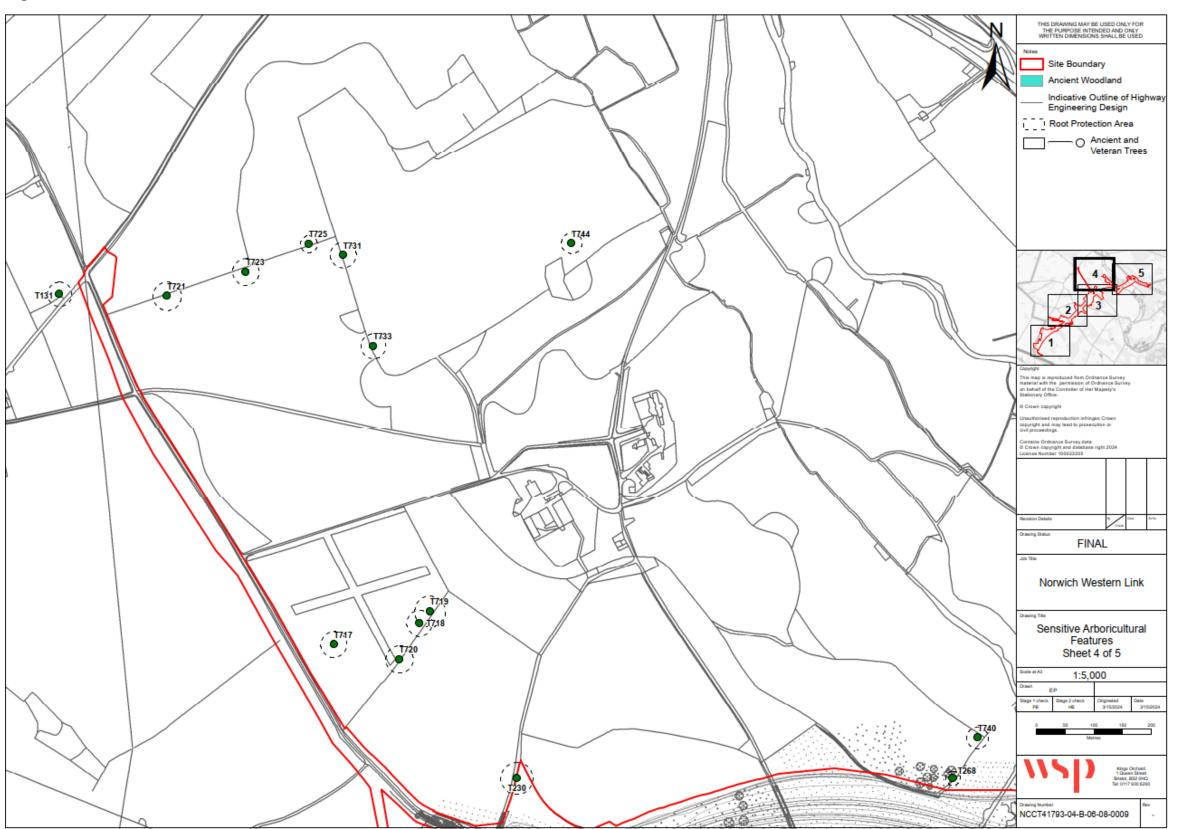




Figure 1-5 Sensitive Arboricultural Features Sheet 5 of 5

